

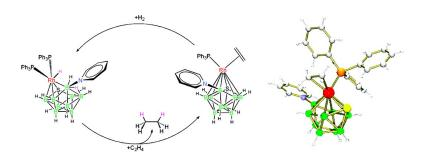
Communication

Reversible Ethylene Dihydrogen Mediated 11-Vertex *nido closo nido* Conversion in a Metallathiaborane Cluster

Ivaro Ivarez, Ramn Macas, Mara Jos Fabra, Fernando J. Lahoz, and Luis A. Oro

J. Am. Chem. Soc., 2008, 130 (7), 2148-2149 • DOI: 10.1021/ja078197j

Downloaded from http://pubs.acs.org on February 8, 2009



More About This Article

Additional resources and features associated with this article are available within the HTML version:

- Supporting Information
- Links to the 1 articles that cite this article, as of the time of this article download
- Access to high resolution figures
- Links to articles and content related to this article
- Copyright permission to reproduce figures and/or text from this article

View the Full Text HTML





Published on Web 01/25/2008

Reversible Ethylene Dihydrogen Mediated 11-Vertex $nido \rightarrow closo \rightarrow nido$ Conversion in a Metallathiaborane Cluster

Álvaro Álvarez, Ramón Macías,* María José Fabra, Fernando J. Lahoz, and Luis A. Oro

Departamento de Química Inorgánica, Instituto Universitario de Catálisis Homogénea, Instituto de Ciencia de Materiales de Aragón, Universidad de Zaragoza-Consejo Superior de Investigaciones Científicas, 50009-Zaragoza, Spain

Received October 26, 2007; E-mail: rmacias@unizar.es

Recently, we have focused our work on the chemistry of the unsaturated 11-vertex *nido*-rhodathiaborane [8,8-(PPh₃)₂-*nido*-8,7-RhSB₉H₁₀] (1)¹ and the related N-heterocyclic-ligated species [8,8- (η^2-L_2) -*nido*-8,7-RhSB₉H₁₀] (L₂ = bpy, Me₂bpy, phen).² These compounds can add a Lewis base without change of the *nido* structure, and additionally, they can undergo ligand substitution reactions and *nido* to *closo* transformation, as well as exhibit other interesting reactivity.³⁻⁶ With small ligands such as CO or CH₃-CN, the addition of the Lewis base takes place at the metal center;^{7.8} in contrast, the reaction of **1** with PPh₂(CH₂)₃PPh₂ (dppp) affords [8,8,8-(η^2 -dppp)(H)-9-(η^1 -dppp)-*nido*-8,7-RhSB₉H₉] in which the Lewis base has attacked the boron cage leading to a B–L linkage and a hydride ligand.⁶ Herein we report a novel reaction cycle with potential catalytic applications that is driven by oxidation/reduction chemistry of ethene and dihydrogen with rhodathiaboranes.

The reaction of **1** with a 4-fold excess of pyridine (py) leads to the clean formation of a new hydrido-ligated species of formulation $[8,8,8-(PPh_3)_2(H)-9-(py)-nido-8,7-RhSB_9H_9]$ (**2**). This compound exhibits an 11-vertex *nido* structure, which is shown in Figure 1. The pair of electrons contributed by the boron-ligated pyridine increases the skeletal electron pairs (sep) to 13, consistent with the observed structure. This differs from the parent rhodathiaborane **1** that with 12 sep does not conform to the electron-counting rules.⁹

The ¹¹B NMR spectrum of **2** exhibits nine resonances, and the peak at the highest frequency corresponds to the pyridine-bound boron atom at the nine position that does not bear a terminal hydrogen atom. More informative is the ¹H NMR spectrum that shows the resonances of the eight boron-bound terminal hydrogen atoms, the BHB bridging hydrogen atom, and the hydride ligand. The latter appears at $\delta_{\rm H}$ –12.46 as an apparent quartet that becomes a doublet upon ³¹P decoupling. Interestingly, the ³¹P NMR spectrum of 2 exhibits a temperature-dependent behavior that is consistent with a PPh₃ ligand that undergoes fast dissociation, whereas the second phosphine remains bound to the Rh atom. The labilization of metal-bound ligands by the presence of hydrides is documented in organometallic and metallacarborane chemistry;10,11 however, we are not aware of examples in the chemistry of either metallaboranes or metallaheteroboranes; 2 is, therefore, a rare example of a labile nido-hydridorhodathiaborane.

Compound 1 does not react with olefins; in contrast, reaction of 2 with excess ethene in dichloromethane at room temperature affords ethane and the rhodathiaborane $[1,1-(PPh_3)(\eta^2-C_2H_4)-3-(py)-closo-1,2-RhSB_9H_8]$ (3) (Figure 2). Compound 3 is novel. We are unaware of any previous crystallographic characterization of metallaheteroboranes (included metallacarboranes) containing metalbound ethene ligands, although there are some olefin-ligated metallacarboranes such as $[1,3-\{\mu-(\eta^2-3-CH_2=CHCH_2CH_2)\}-3-(H)-3-(PPh_3)-3,1,2-RhC_2B_9H_{10}]$.¹² Compound 3 crystallizes in the orthorhombic system with eight molecules in the unit cell, arranged

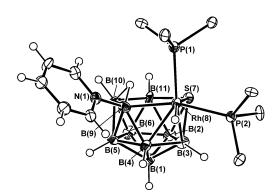


Figure 1. Molecular structure of 2.

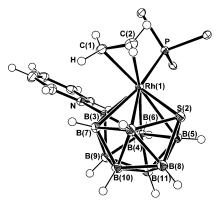


Figure 2. Molecular structure of 3.

as enantiomeric pairs that are related by an inversion center; the molecule exhibits the structure of an octadodecahedron as predicted for a 12 skeletal electron pair cluster. The ethene C=C distance of 1.383(5) Å in **3** falls within the reported range of 1.126–1.508 Å,¹³ but it is slightly shorter than that found at 1.402(6) Å in the organometallic compound [Rh(η^{5} -Cp)(PPh₃)(C₂H₄)],¹⁴ which exhibits an analogous ligand distribution with the η^{5} -Cp ring formally replacing the {SB₉H₈(py)} fragment. The shorter C=C distance in **3** may indicate that the ethene exhibits lower π -back-bonding in **3** than in the organometallic analogue, suggesting that the thiaborane-to-rhodium interaction leads to a lower electronic density at the rhodium center than the η^{5} -Cp-to-rhodium interaction.

The ¹¹BNMR data for **3** revealed seven peaks rather than the nine resonances that are expected for its unsymmetrical structure, indicating that some of the signals are accidentally coincident. The ¹H{¹¹B} NMR spectrum indirectly resolves the ¹¹B spectrum showing the presence of eight BH terminal hydrogen atoms. The ¹H signals of the ethene group show a temperature-dependent behavior that is consistent with full rotation of the ligand about the coordination bond $[\Delta G^{\ddagger}(252 \text{ K}) = 11.8 \text{ kcal mol}^{-1}].^{15}$

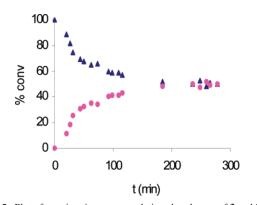
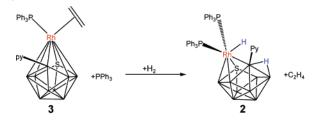


Figure 3. Plot of reaction time versus relative abundances of 3 and 2 based on ¹H NMR signal intensities (3 dark blue triangles, 2 magenta circles).

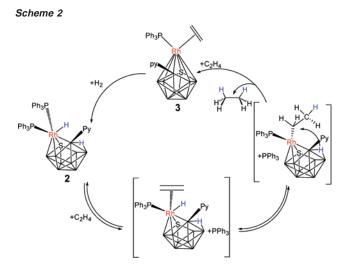
Scheme 1. Reaction of **3** with H_2 in the Presence of One Equivalent of PPh₃



In CD₂Cl₂ at room temperature, the exposure of an equimolecular mixture of **3** and free PPh₃ to a hydrogen atmosphere regenerates the *nido*-rhodathiaborane **2**. After about 3 h, the *closo* \rightarrow *nido* transformation has reached 50% (Figure 3); 2 days later, the *nido* compound **2** is at 80% of the reaction mixture. The reduction of *closo* clusters furnishing open structures usually requires strong reducing reagents, and the dihydrogen-promoted *closo*-to-*nido* transformation of **3** to give **2** is without precedent (Scheme 1).

A possible mechanism for the reaction of **2** with ethene is the substitution of the labile phosphine ligand in **2** to give an undetected η^2 -alkene derivative [8,8,8-(PPh₃)(η^2 -C₂H₄)(H)-9-(py)-*nido*-8,7-RhSB₉H₉], which could undergo intramolecular ethene migratory insertion into the rhodium—hydride bond to give an alkyl intermediate. At this point, the second hydrogen atom necessary to complete the reductive elimination of the alkane would come from the boron cage (probably the BHB hydrogen atom). This second hydrogen could either transfer directly to the alkyl ligand or migrate first to the rhodium atom (Scheme 2). This mechanism resembles the generally accepted hydride route for alkene hydrogenation by organometallic compounds,¹⁶ with the particularity that the reaction implies oxidation of a whole cluster rather than a single metal center.

Interestingly, the activation of dihydrogen by **3** regenerating the *nido*-hydridorhodathiaborane **2** opens a door for catalytic hydrogenation of olefins (Scheme 2). The easy preparation of the 11-vertex *nido* precursor **1**, the stability of these rhodathiaboranes, and the facile functionalization via new N-heterocyclic ligands, phosphines, or heteroborane cages make this system attractive for potential catalytic applications. We are presently exploring the reactions of these compounds with other olefins and alkynes, and we are evaluating their catalytic activity.



Acknowledgment. This work was supported by the Ministerio de Educación y Ciencia (MEC, Spain) (Factoría de Cristalización, CONSOLIDER INGENIO-2010, and Grant 2003-05412). R.M. thanks the MEC-Universidad de Zaragoza for his Research Contract in the framework of the "Ramón y Cajal" Program.

Supporting Information Available: Experimental procedures, spectroscopic data for all the compounds reported, including X-ray data for **2** and **3**. This material is available free of charge via the Internet at http://pubs.acs.org.

References

- Ferguson, G.; Jennings, M. C.; Lough, A. J.; Coughlan, S.; Spalding, T. R.; Kennedy, J. D.; Fontaine, X. L. R.; Stibr, B. J. Chem. Soc., Chem. Commun. 1990, 891–894.
- (2) Álvarez, Á.; Macías, R.; Fabra, M. J.; Martín, M. L.; Lahoz, F. J.; Oro, L. A. *Inorg. Chem.* **2007**, *46*, 6811–6826.
- (3) Volkov, O.; Macías, R.; Rath, N. P.; Barton, L. Appl. Organomet. Chem. 2003, 17, 409–420.
- (4) Volkov, O.; Macías, R.; Rath, N. P.; Barton, L. Inorg. Chem. 2002, 41, 5837–5843.
- (5) Volkov, O.; Macías, R.; Rath, N. P.; Barton, L. J. Organomet. Chem. 2002, 657, 40–47.
- (6) Macías, R.; Rath, N. P.; Barton, L. Organometallics 1999, 18, 3637– 3648. (e) Macías, R.; Rath, N. P.; Barton, L. Angew. Chem., Int. Ed. 1999, 38, 162–164.
- (7) Coughlan, S.; Spalding, T. R.; Ferguson, G.; Gallagher, J. F.; Lough, A. J.; Fontaine, X. L. R.; Kennedy, J. D.; Štíbr, B. J. Chem. Soc., Dalton Trans. 1992, 2865–2871.
- (8) Adams, K. J.; McGrath, T. D.; Rosair, G. M.; Weller, A. S.; Welch, A. J. J. Organomet. Chem. 1998, 550, 315–329.
- (9) Wade, K. Adv. Inorg. Chem. Radiochem. 1976, 18, 1–66.
 (10) Sola, E.; Navarro, J.; López, J. A.; Lahoz, F. J.; Oro, L. A.; Werner, H. Organometallics 1999, 18, 3534–3546.
- Organometallics 1999, 18, 5534-5546.
 Paxson, T. E.; Hawthorne, M. F. J. Am. Chem. Soc. 1974, 96, 4674-4676.
- (12) Delaney, M. S.; Knobler, C. B.; Hawthorne, M. F. Inorg. Chem. 1981, 20, 1341–1347.
- (13) CSD search with the M(η^2 -C₂H₄) fragment (M = transition element).
- (14) Câmpian, M. V.; Harris, J. L.; Jasim, N.; Perutz, R. N.; Marder, T. B.; Whitwood, A. C. Organometallics 2006, 25, 5093-5104.
- (15) Carmer, R.; Kline, J. B.; Roberts, J. D. J. Am. Chem. Soc. 1969, 91, 2519– 2524.
- (16) Oro, L. A.; Carmona, D. In *Handbook of Homogeneous Hydrogenation*; De Vries, J. G., Elsevier, C. J., Eds.; Wiley-VCH: Weinheim, Germany, 2007; Vol. 1, pp 3–44.

JA078197J